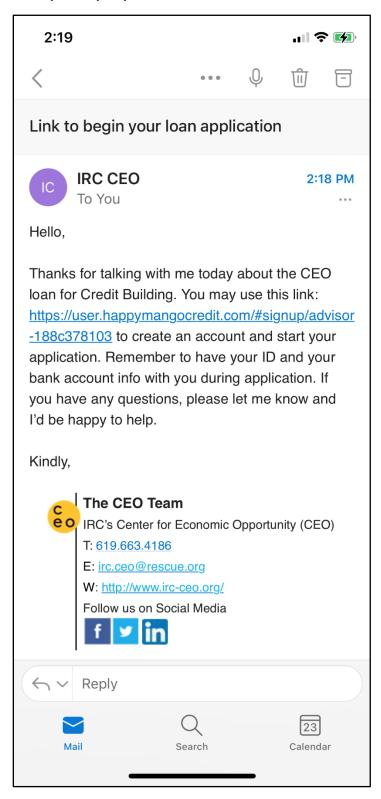




In order to apply for a loan from IRC's Center for Economic Opportunity (CEO), you must receive a link from your Financial Coach. If you do not have a Financial Coach, contact us via email irc.ceo@rescue.org or by phone at (619) 663-4186 and we'll look to connect you with a Financial Coach in your city. My Financial Coach sent me the link via email.







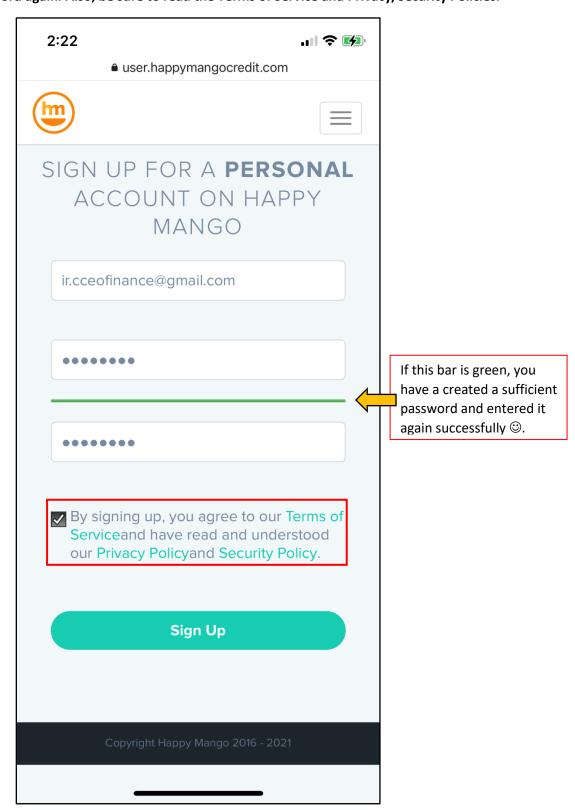
When you click the link from your Financial Coach, you will be taken to the Happy Mango website to sign up for an account. You should see your Financial Coach's name in the welcome message at the top of the page.

| 2:19 Outlook user.happymangocredit.com | |
|---|--|
| | |
| WELCOME TO HAPPY MANGO! | |
| We are glad that you are working with Coach EXAMPLE COUNSELOR Please Sign Up and use Happy Mango to build a robust financial future. | |
| SIGN UP FOR A PERSONAL ACCOUNT ON HAPPY MANGO | |
| Email Address | |
| Password | |
| Password Confirm | |
| By signing up, you agree to our Terms of Serviceand have read and understood our Privacy Policyand Security Policy. | |





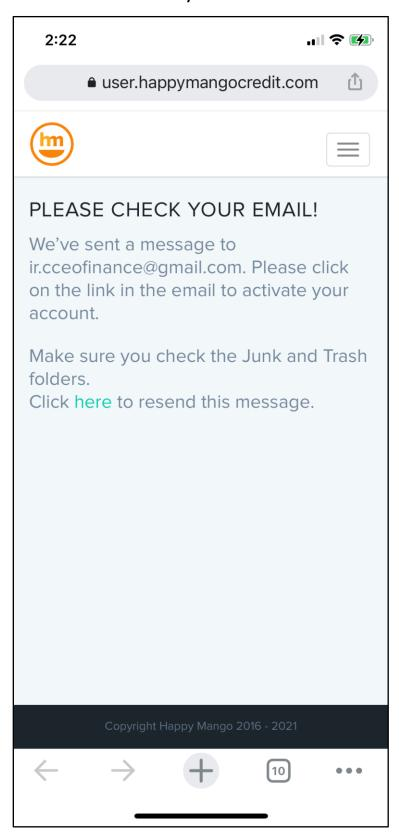
Enter the email address that you wish to use for the account and create a secure password. The password must include at least one letter (a,b,c) one number (1,2,3) and 1 special character (\$,#,@). Enter your password again. Also, be sure to read the Terms of Service and Privacy/Security Policies.







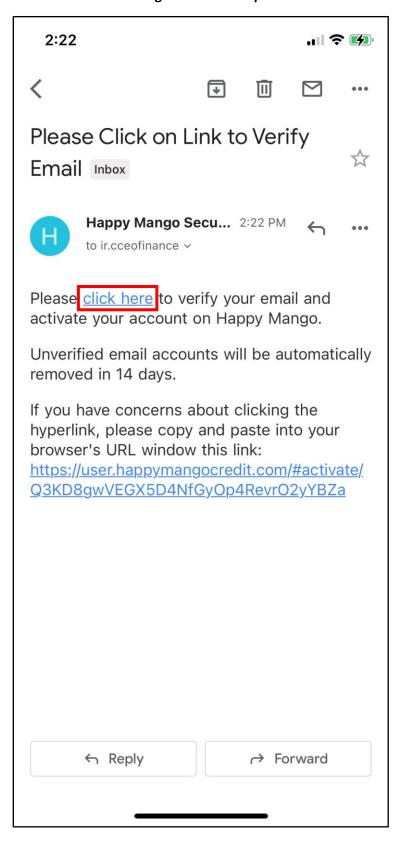
When you click 'Sign Up' you will be asked to check your email in order to verify your email and activate your account.







The email comes from Happy Mango Security. Make sure you check all your inboxes, including the Junk and Trash folders in case the email gets filtered as spam. Click the link to verify your email.







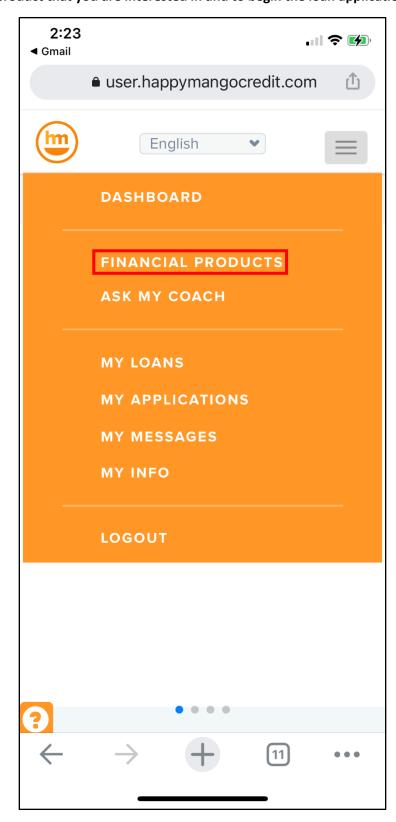
Once you have verified your email, the link will take you back to your internet browser and to the Happy Mango homepage where you can see information about your Financial Coach. Click on the menu icon at the top right of the screen.







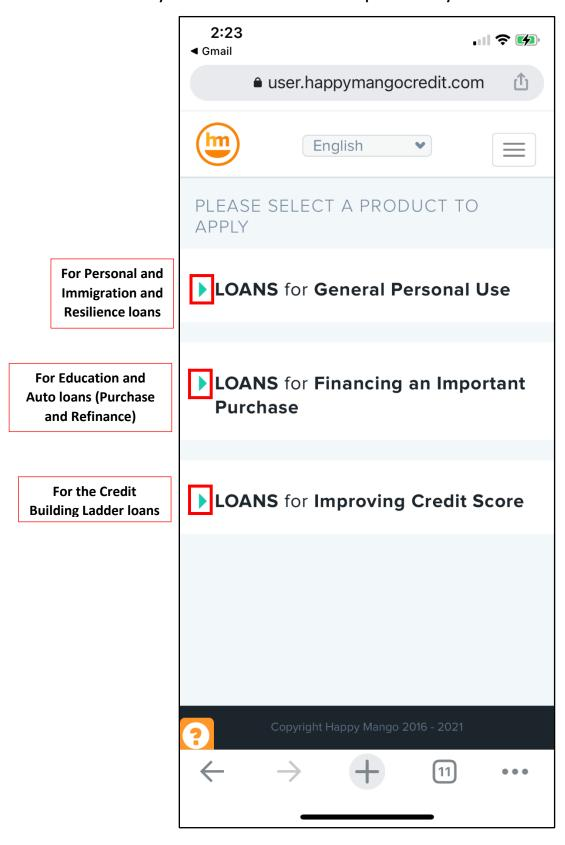
The menu bar allows you to navigate your account. Click on 'Financial Products' to find the loan product that you are interested in and to begin the loan application.







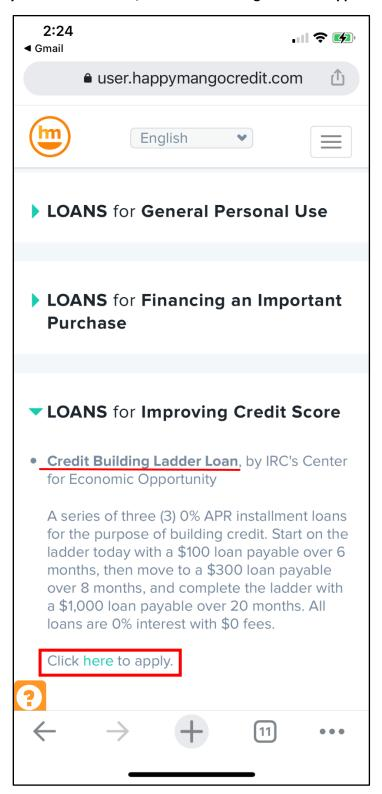
CEO offers a variety of loan types in these 3 main categories. Click on the green arrow on the left of your screen to find the exact loan product that you are interested in.







Under each category, you will see a brief description for each loan product. When you find the loan that you are interested in, click the link to begin the loan application.



For guidance on how to complete a loan app, check out **How to Complete a Loan Application**.